

AQUAREA

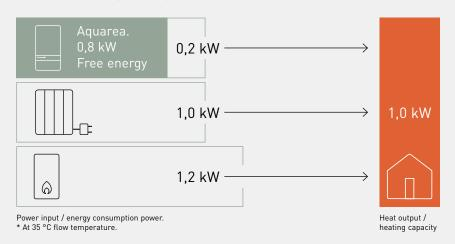
Contributing to a decarbonised society.

Aquarea air to water heat pumps with R290 refrigerant range is a groundbreaking low energy system for heating, cooling and domestic hot water production that delivers outstanding performance, aligning with our vision of a carbon-free society and our GREEN IMPACT plan.

With sustainability at the forefront of its innovations, Panasonic's newest series are engineered with industry leading natural refrigerant R290, which has a low Global Warming Potential (GWP) of just 0.02*, helping reduce CO_2 emissions and environmental impact.

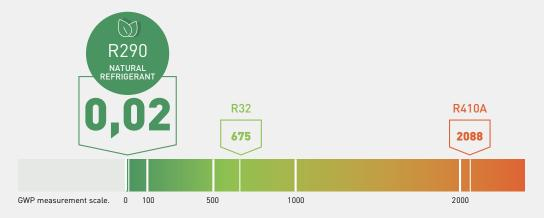
- * GWP 3 (AR4) 1/GWP 0,02 (AR6) 2.
- 1) Based on the Fourth Assessment Report adopted by the Intergovernmental Panel on Climate Change (IPCC).
- 2) Based on the Sixth Assessment Report adopted by the Intergovernmental Panel on Climate Change (IPCC).

Up to 80%* energy savings with Aquarea.



As much as 79% of the energy consumption of European homes comes from heating and producing DHW*. That's why, compared to conventional boilers and electric heaters, highly efficient Panasonic air to water heat pump technology can make a significant difference. Moreover, by converting heat energy in the air into household warmth, this technology helps reduce CO_2 emissions and environmental impact.

Global Warming Potential refrigerant comparison.





^{*} https://ec.europa.eu/eurostat.



Introducing T-CAP, M Series the latest generation of Aquarea air to water heat pumps with R290.

Flexible installation, suitable for retrofit and new buildings.

Thanks to its new, modular concept, the outdoor unit can function independently with just an indoor remote control, for those seeking basic functionalities. Homeowners can opt for enhanced functionality by incorporating the more advanced control module or selecting between the range of indoor units.





Output water

Up to 75 °C water outlet down to -15 °C outdoor.

* Down to 15 °C outdoor for 20, 25 and 30 kW models.



Smart control and maintenance included

Panasonic Comfort Cloud App and Aquarea Service Cloud included.



Quiet operation

Only 29 dB(A) sound pressure at 5 m*.

* Sound pressure calculation for WH-WXG12ME5, free standing, A +7 °C, W 35 °C in Quiet mode 3.

A+++

High

efficiency

ErP 35 °C.

Energy efficiency class up to

A+++*.

* Scale from A+++ to D.



included

Flexible hydraulic installation

Hydraulic connection between indoor and outdoor.



Made and designed by Panasonic

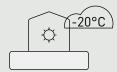
Reliable outdoor units with Panasonic compressor.



Extreme conditions

Compressor operating down to -28 °C* outdoor temperatures.

* Down to -25 °C outdoor temperature for 20, 25 and 30 kW models.



T-CAP technology

Keeping heating capacity down to -20 °C.



NATURAL REFRIGERAN

Panasonic has more than 60 years of heat pump experience, having produced an exceptional amount of compressors. Quality is what Panasonic stands for and this is a key factor for succeeding in the European market.

The membership in the European Heat Pump Association, the production of Aquarea in Europe and high security protocols in European servers, make Panasonic a trusted heating partner.

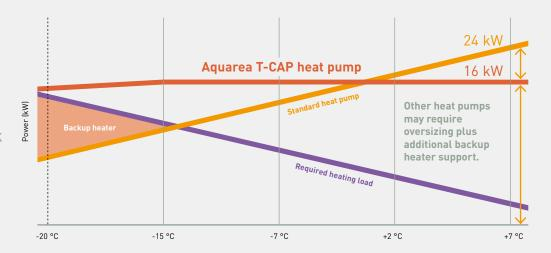


Aquarea T-CAP, high performance whatever the climate.

Aquarea T-CAP outdoor units are highly reliable thanks to the quality of all components, including the new compressor with injection technology, developed and manufactured by Panasonic, that can work in outdoor temperatures as low as -28 °C.

Specially designed to work under severe outdoor conditions, Aquarea T-CAP can work in outdoor temperatures as low as -28 °C and maintain the rated heating capacity even at -20 °C 11 outdoor temperature, without requiring an electrical heater.

1) At 35 °C flow temperature.

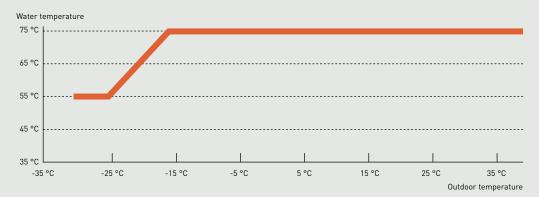


For retrofit and new buildings.


The wide Aquarea T-CAP range ensures the most appropriate choice for your home - whatever the size.

Aquarea T-CAP easily replaces old boilers or manages bivalent installations and is ideal for supplying radiators, fan coils or underfloor heating up to 75 $^{\circ}$ C, even at -15 $^{\circ}$ C outside.

It can even supply hot water at 55 °C when the outside temperature is -28 °C.



^{*} For M Series 9, 12 and 16 kW models.



Reliable technology.

Aquarea T-CAP M Series outdoor units are equipped with a Panasonic R290 scroll compressor with injection technology, manufactured in-house, that can work in outdoor temperatures as low as -28 °C.

The outdoor heat exchanger is protected with a Bluefin treatment for harsh ambient conditions.



Big Aquarea T-CAP M Series, the ideal solution for centralised heating and DHW installations.

The new Big Aquarea M Series offers a flexible, compact and energy-efficient solution for central heating and/or domestic hot water installations in multi-family or commercial buildings.

- · Scalable solution, up to 300 kW in cascade
- · Suitable for new build and retrofit
- · Up to 75 °C water outlet
- \cdot Easy replacement of other heating sources and integration into existing water systems
- · Quiet operation
- · Maintains output at 55 °C down to -15 °C
- · Hot water production at 65 °C with compressor only
- · Flexible control options and seamless Modbus integration

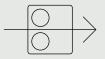
Conventional cascade system.

2 x 20 kW heat pump

New Panasonic Aquarea T-CAP M Series.

1 x 30 kW Big Aquarea T-CAP





Maintained capacity




Time-saving installation



Cost-saving



Space-saving



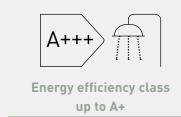
For 30 kW demand at 55 °C water outlet and -7 °C outdoor temperature.



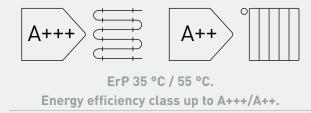
The peak of comfort, efficiency and low energy costs.

Leveraging heat pump technology and our unique expertise, Panasonic has been working for many years to help realise a sustainable society and enrich people's lives.

Aquarea M Series can reach a domestic hot water temperature of up to 65 °C without the use of the electric heater, so the tank sterilization can be performed with the heat pump operation for further energy savings.





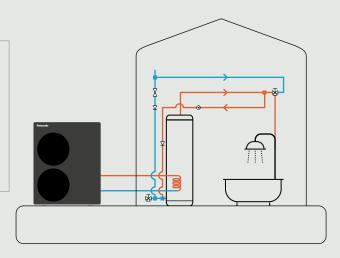


Scale from A+++ to D.

Maximising hot water comfort.

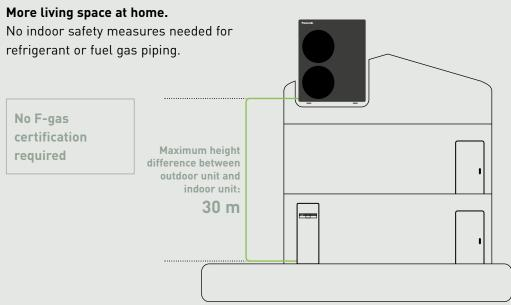
- \cdot Up to 40% more tap water with a higher tank temperature setting to save space
- · New domestic hot water circulation mode for instant availability of hot tap water
- \cdot During sterilisation, the domestic hot water circulation mode is activated to ensure sterilisation of the water pipes

The hot water in the pipes recirculates back to the tank at set intervals during the set time period, ensuring instant hot water for the end user.



Flexible hydraulic installation.

The installation of the system is 100% hydraulic, with only water pipes between the outdoor unit and the interior of the home.





Harmony between technology and home.

In our daily lives, technology is attuned to you and the environment around you, without overstating the device or interface.

Just as the air is always around you even if you're not aware of it, Panasonic's technology continues to be in tune with your environment and your life.



A premium white, faithful to the Aquarea spirit underlined by the seamlessly integrated controller which provides a sleek black band across the unit.



Aquarea All in One M Series: the best Panasonic technology.



599 x 602 mm footprint

Reduces required installation space.



No buffer tank required

Reducing space, cost and installation time.



Up to 40% more tap water

With a higher tank temperature setting.

U-Vacua™; Vacuum insulation panel. Significant energy savings with world-leading insulation performance.

Because they leverage VIP technology, U-VacuaTM panels offer 19 times the insulation performance of polystyrene foam. Since the system retains heat longer, it needs to heat up fewer times each day, resulting in energy savings.







reddot winner 2023

* For 9, 12 and 16 kW models (single and three phase).

Like indoor equipment, the outdoor unit is designed to harmonize with architecture and the environment while quietly supporting the precious time spent with the warm family.

The outdoor units, with an anthracite grey colour which will dress the entire range, have been completely redesigned with an innovative design that will find its place in all spaces.



Panasonic's unique low noise architecture.

The compressor, which is a major source of noise, is equipped with a double-bottomed structure to provide a safe, quiet structure that does not disturb neighbours in crowded residential areas.

* Sound pressure calculation for WH-WXG12ME5, free standing, A +7 °C, W 35 °C in Quiet mode 3.



The outdoor unit is designed to harmonize with architecture and the environment with a quiet operation.





Quiet operation.Only 29 dB(A) sound pressure at 5 m*.

Advanced control and connectivity features, enhanced interface.

Smart bivalency.

Cost effective bivalent mode with power tariff logic.

Smart Grid Ready.

The Aquarea M Series features the SG Ready function* for seamless connection to smart grid controls.

Dual control system.

Allows for independent control of two zones in the home, enhancing comfort and efficiency.

* Additional accessory required.



BMS integration.

Aquarea integrates seamlessly with Modbus or KNX projects*, allowing bi-directional monitoring and control of all operating parameters.



Enhanced connectivity.

A second interface connection port (CN-CNT) offers improved connectivity when connecting the outdoor unit to the control module or an indoor unit.

* Additional accessory required.

Panasonic Comfort Cloud App.

The IoT solution for your heating and cooling systems to help maximize comfort while managing energy consumption from anywhere, 24/7.

The Panasonic Comfort Cloud App enables you to conveniently manage and monitor the Aquarea range of heating, cooling and hot water functions from a mobile device. Energy monitoring is also possible, giving you the opportunity to reduce operating costs even further.

Aquarea Service Cloud.

The Aquarea Service Cloud allows professionals to take care of their customers' heating systems remotely, engaging in predictive maintenance and system finetuning and respond rapidly to any malfunctions.

















More possibilities with IFTTT.

IF This Then That: IFTTT service enables user to automatically trigger actions for Aquarea system based on other apps, web services or devices.







Aquarea + tado°, the integrated solution for maximum energy savings and comfort.

tado° Panasonic

Partnership for smart heat pump solutions

tado° X enables room control and smart energy management services.



Easy to unlock and operate

User-friendly app for seamless heating and energy management.



Future-proof solution

Further efficiency gains via planned software updates.



Advanced energy savings

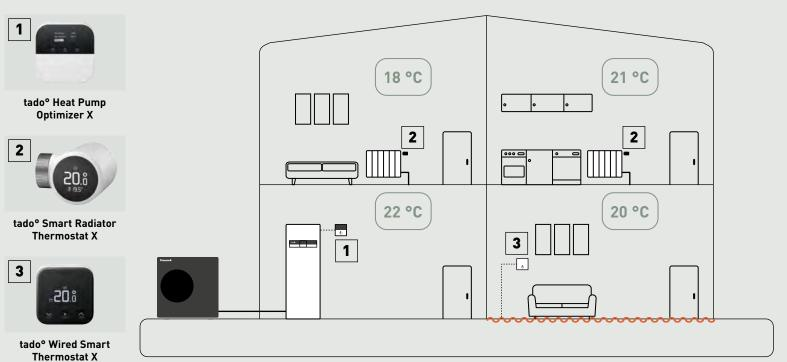
With the individual room temperature control.



Reliable and trustworthy

Guaranteed and optimised interoperability.

A smart solution for maintaining the perfect temperature in your home.









tado° app and Balance for Heat Pumps 1).

Multi-Room Control, scheduling and energy insights in one market leading app.

12-month free subscription to Balance for Heat Pumps ²⁾.

1) Requires additional subscription. 2) With the purchase of PAW-THPOXE or PAW-THPOXUK. This promotion is subject to change without notice.





Aquarea M Series gives you even more.

Highly efficient Panasonic solutions can help to significantly reduce the energy consumption of the building, at the same time a high level of comfort and good indoor air quality are kept.



Ventilation unit for a low-energy buildings.

Maximise building comfort by combining heat recovery ventilation units with Aquarea Heat Pumps for an efficient, space-saving solution for heating, cooling, ventilation and DHW.



Aquarea Air Smart fan coils.

Stylish, compact fan coil units for high comfort and energy savings.

Aquarea Heat Pumps can be integrated into a new or existing hydronic system.



Maximised efficiency with PV panels.

By integrating Aquarea Heat Pumps with PV panels*, heating, cooling and hot water production is adapted to the solar energy output, reducing energy costs.

* Additional accessory required.



AQUAREA+

Get the most out of your Aquarea Heat Pump.

Aquarea+ offers end user useful information to operate a Panasonic Aquarea Heat Pump to provide heating, cooling and hot water in the most efficient and cost effective way.



Visit Aquarea+

AQUAREA SERVICE+

A window to tranquility.

Let us take care of your heat pump so you can just relax and enjoy a cozy, warm home.

Aquarea Service+ offers a choice of 3 different service packages for you to select the one that best fits your needs.



Visit Aquarea Service+





A++	(A+++)	A+ €
ErP 55 °C	ErP 35 °C	DHW
Scale from	Scale from	Scale fro
A+++ to D	A+++ to D	A+ to F

Combination table													
Indoor unit						Outdoor unit							
			J				Heating capacity						
		ੂ _ ≱	DHW tank capacity	ical		Single	phase			Three	phase		
		Backup heater capacity	pac	Electric Anode		9,0 kW	12,0 kW	9,0 kW	12,0 kW	16,0 kW	20,0 kW	25,0 kW	30,0 kW
		Ba he ca	무 🖺	A Ele	WH-	WH-WXG09ME5	WH-WXG12ME5	WH-WXG09ME8	WH-WXG12ME8	WH-WXG16ME8	WH-WXG20ME8	WH-WXG25ME8	WH-WXG30ME8
		3 kW	185 L	_	WH-ADC0916M3E52	~	~	_	_	_	_	_	_
	1ph	3 kW	185 L	~	WH-ADC0916M3E5AN2	~	~	_	_	_	_	_	_
		6 kW	185 L	_	WH-ADC0916M6E52	V	V	_	_	_	_	_	_
Hydraulic All in One	3ph	9 kW	185 L	_	WH-ADC0316M9E82	~	~	~	~	~	_	_	_
		9 kW	185 L	V	WH-ADC0316M9E8AN2	~	~	~	V	~	_	_	_
		9 kW	260 L	_	WH-ADC0316M9E83	~	~	~	V	V	_	_	_
		9 kW	260 L	~	WH-ADC0316M9E8AN3	~	~	~	V	V	_	_	_
Hydraulic Bi-bloc	3ph	9 kW	_	_	WH-SDC0316M9E8	~	~	~	V	V	_	_	_
	1ph	_	_	_	WH-CME5	~	~	_	_	_	_	_	_
Control module	2	_	_	_	WH-CME8	V	~	~	V	V	_	_	_
	3ph	_	_	_	WH-CME8L	_	_	_	_	_	~	V	V
Remote controller with Wi-Fi adapter	_	_	_	_	CZ-RTW2TAW1C	~	~	V	~	~	V	V	~

			Aquarea T-CAP M Series					Big	Aquarea T-CAP M Ser	ies
Outdoor unit			WH-WXG09ME5	WH-WXG12ME5	WH-WXG09ME8	WH-WXG12ME8	WH-WXG16ME8	WH-WXG20ME8	WH-WXG25ME8	WH-WXG30ME8
Heating capacity / COP (A +7 °C, W 35 °	°C)	kW / COP	9,00/5,23	12,00/5,06	9,00/5,23	12,00/5,06	16,00/4,89	20,00/4,80	25,00/4,50	30,00/4,40
Heating capacity / COP (A +7 °C, W 55 °C	°C)	kW / COP	9,00/3,24	12,00/3,23	9,00/3,24	12,00/3,23	16,00/3,20	20,00/3,18	25,00/3,00	30,00/3,00
Heating capacity / COP (A +2 °C, W 35 °C	°C)	kW / COP	9,00/3,81	12,00/3,54	9,00/3,81	12,00/3,54	16,00/3,30	20,00/3,39	25,00/2,80	30,00/2,50
Heating capacity / COP (A +2 °C, W 55 °C	°C)	kW / COP	9,00/2,54	12,00/2,42	9,00/2,54	12,00/2,42	16,00/2,37	20,00/2,08	25,00/1,97	30,00/1,95
Heating capacity / COP (A -7 °C, W 35 °C	C)	kW/COP	9,00/3,45	12,00/3,00	9,00/3,45	12,00/3,00	16,00/2,53	20,00/2,48	25,00/2,36	30,00/2,33
Heating capacity / COP (A -7 °C, W 55 °	C)	kW / COP	9,00/2,35	12,00/2,17	9,00/2,35	12,00/2,17	16,00/1,97	20,00/1,90	25,00/1,80	30,00/1,49
Cooling capacity / EER (A 35 °C, W 7 °C	at Comfort mode	kW / EER	-	-	_	_	_	20,00/3,02	25,00/2,86	26,00/2,68
Cooling capacity / EER (A 35 °C, W 7 °C	at Efficiency mode (default)	kW / EER	9,00/3,61	9,00/3,61	9,00/3,61	9,00/3,61	9,00/3,61	15,00/3,61	15,00/3,61	15,00/3,61
Cooling capacity / EER (A 35 °C, W 18 °	C) at Comfort mode	kW / EER	-	-	_	_	_	20,00/4,79	25,00/4,47	30,00/4,10
Heating average climate	Seasonal energy efficiency	SCOP (ŋ,s %)	5,00/3,50(197/137)	4,73/3,65 (186/143)	5,00/3,50(197/137)	4,73/3,65(145/143)	4,75/3,70(187/145)	4,36/3,59(171/141)	4,25/3,57(167/140)	3,95/3,46(155/135)
(W 35 °C / W 55 °C)	Energy class 1]	A+++ to D	A+++/A++	A+++/A++	A+++/A++	A+++/A++	A+++/A++	A++/A++	A++/A++	A++/A++
Heating warm climate	Seasonal energy efficiency	SCOP (n, %)	6,33/4,40(250/173)	6,20/4,40(245/173)	6,33/4,40 (250/173)	6,20/4,40(245/173)	6,08/4,45(240/175)	5,37/4,07(212/160)	5,22/4,14(206/163)	4,93/4,01(194/158)
(W 35 °C / W 55 °C)	Energy class 1]	A+++ to D	A+++/A+++	A+++/A+++	A+++/A+++	A+++/A+++	A+++/A+++	A+++/A+++	A+++/A+++	A+++/A+++
Heating cold climate	Seasonal energy efficiency	SCOP (n, %)	4,45/3,20(175/125)	4,38/3,25(172/127)	4,45/3,20(175/125)	4,38/3,25(172/127)	4,33/3,40(170/133)	3,07/2,57(120/100)	3,16/2,71(123/105)	3,20/2,71 (125/105)
(W 35 °C / W 55 °C)	Energy class 1)	A+++ to D	A+++/A++	A++/A++	A+++/A++	A++/A++	A++/A++	A/A+	A+/A+	A+/A+
Sound power 2]	Heat	dB(A)	52	53	52	53	57	56	59	61
Dimension / Net weight	HxWxD	mm / kg	1520x1200x430/163	1520x1200x430/163	1520x1200x430/163	1520x1200x430/163	1520x1200x430/165	1645×1500×460/240	1645×1500×460/240	1645×1500×460/240
A along numan	Number of speeds		Variable speed	Variable speed	Variable speed	Variable speed	Variable speed	Variable speed	Variable speed	Variable speed
A class pump	Input power (Min/Max)	W	30/175	30/175	30/175	30/175	30/175	230	230	230
Heating water flow (ΔT=5 K. 35 °C)		L/min	25,8	34,4	25,8	34,4	45,9	57,3	71,6	86,0
Refrigerant (R290) / CO ₂ Eq. ³⁾		kg / T	1,78/0,006	1,78/0,006	1,78/0,006	1,78/0,006	1,77/0,006	3,0/0,009	3,0/0,009	3,0/0,009
Operating range - outdoor ambient	Heat / Cool	°C	-28~+35/+10~+43	-28~+35/+10~+43	-28~+35/+10~+43	-28~+35/+10~+43	-28~+35/+10~+43	-25~+35/+10~+43	-25~+35/+10~+43	-25~+35/+10~+43
Water outlet	Heat / Cool	°C	25~75/5~20	25~75/5~20	25~75/5~20	25~75/5~20	25~75/5~20	20~75 41/5~20	20~75 41/5~20	20~75 41/5~20
Recommended fuse, supply 5]		Α	30	30	20	20	25	50	50	50
Recommended minimum cable size, su	ipply 5)	mm²	3x4,0	3x4,0	5x1,5	5x1,5	5x2,5	5x10 - 5x16	5x10 - 5x16	5x10 - 5x16

¹⁾ Scale from A+++ to D. 2) Sound power level in accordance to EN 12102 under conditions of the EN14825 (part load). 3) WH-WXG models are hermetically sealed. 4) Above 15 °C ambient temperature. 5) Check local regulations. * EER and COP calculation is based in accordance to EN 14511.

All in One indoor unit			WH-ADC0916M3E52	WH-ADC0916M6E52	WH-ADC0316M9E82	WH-ADC0316M9E83*
All in One indoor unit with Elec	ctrical Anode		WH-ADC0916M3E5AN2	_	WH-ADC0316M9E8AN2	WH-ADC0316M9E8AN3*
Sound pressure	Heat / Cool	dB(A)	22/22	22/22	22/22	22/22
Dimension / Net weight	HxWxD	mm / kg	1642 x 599 x 602/89	1642×599×602/89	1642 x 599 x 602/89	2036 x 599 x 602 / 105
Water pipe connector	Room / Shower	Inch	11/4/3/4	11/4/3/4	11/4/3/4	11/4/3/4
Water volume		L	185	185	185	260
Maximum DHW temperature		°C	65	65	65	65
Material inside tank			Stainless steel	Stainless steel	Stainless steel	Stainless steel
Water pipe connector (indoor /	outdoor units)	Inch	11/4/11/4	11/4/11/4	11/4/11/4	Tenta 1¼/1¼= data
Pipe length range standard / m	aximum	m	5/30	5/30	5/30	5/30
Elevation difference (in / out)		m	30	30	30	30
Electric backup heater		kW	3,00	6,00	9,00	9,00
Recommended fuse, supply 1)		А	15/16	30	20	20
Recommended minimum cable size, supply 11 mm²		mm²	3x1,5	3x4,0	5x1,5	5x1,5
Connecting cable to the outdoo	r unit size	mm²	2x0,75	2x0,75	2x0,75	2x0,75

Domestic Hot Water energy efficiency

Indoor unit —		WH-ADC0916M3E52	WH-ADC0916M3E52	WH-ADC0316M9E82	WH-ADC0316M9E82	WH-ADC0316M9E82
		WH-ADC0916M3E5AN2	WH-ADC0916M3E5AN2	WH-ADC0316M9E8AN2	WH-ADC0316M9E8AN2	WH-ADC0316M9E8AN2
Outdoor unit		WH-WXG09ME5	WH-WXG12ME5	WH-WXG09ME8	WH-WXG12ME8	WH-WXG16ME8
Tapping profile according EN16147		L	L	L	L	L
DHW tank ERP efficiency average / warm / cold ²	A+ to F	A+/A+/A	A+/A+/A	A+/A+/A	A+/A+/A	A+/A+/A
DHW tank ERP average climate η / COPdHW	ηwh %/COPdHW	123/3,00	123/3,00	123/3,00	123/3,00	117/2,85
DHW tank ERP warm climate η / COPdHW	ηwh%/COPdHW	132/3,30	132/3,30	132/3,30	132/3,30	128/3,20
DHW tank ERP cold climate η / COPdHW	ηwh%/COPdHW	88/2,20	88/2,20	88/2,20	88/2,20	84/2,10

1) Check local regulations. 2) Scale from A+ to F. * Available in December 2024. Tentative data. ** This product is designed to comply with the European drinking water standard (EU) 2020/2184. The lifespan of the product is not guaranteed in the case of the use of groundwater, such as spring water or well water, the use of tap water when salt or other impurities are contained, nor in areas of acidic water quality. Maintenance and warranty costs related to these cases are the customer's responsibility.

Bi-bloc indoor unit		WH-SDC0316M9E8
Sound pressure Heat / Coo	dB(A)	22/22
Dimension / Net weight HxWxD	mm	892 x 500 x 348/29
Water pipe connector (indoor / outdoor	units) Inch	11/4/11/4
Pipe length range standard / maximum	Topiom	5/30
Elevation difference (in / out)	Telltamive	U @ L @ 30
Electric backup heater	kW	9,00
Recommended fuse, supply 13	А	20
Recommended minimum cable size, su	oply ^{1]} mm²	5x1,5
Connecting cable to the outdoor unit size	e mm²	2x0,75

1) Check local regulations. * Available in December 2024. Tentative data.** This product is designed to comply with the European drinking water standard (EU) 2020/2184. The lifespan of the product is not guaranteed in the case of the use of groundwater, such as spring water or well water, the use of tap water when salt or other impurities are contained, nor in areas of acidic water quality. Maintenance and warranty costs related to these cases are the customer's responsibility.

Control module indoor unit			WH-CME5	WH-CME8	WH-CME8	L
Dimension HxWxD		mm	454 x 520 x 116	454 x 520 x 116	450 x 450 x 1	16
Net weight		kg	7	7	7	
Field supply electrical backup heater		kW	Up to 3 kW	Up to 9 kW	Up to 18 kV	٧
Recommended fus	e, supply 1)	А	16	20	≤9 kW 9 kW< ≤18 kW	20 40
Recommended mir	nimum cable size, supply ¹⁾	mm²	3x1,5	5x1,5	≤12 kW 12 kW< ≤15 kW 15 kW< ≤18 kW	5x2,5 5x4,0 5x6,0
Connecting cable to	o the outdoor unit size	mm²	2x0,75	2x0,75	2x0,75	

1) Check local regulations.





Aquarea Quick Selector.

Helping you to find the Aquarea Heat Pump for your home in just a few clicks!







AR Heat Pump Viewer.

This tool allows you to see how a Panasonic Aquarea Heat Pump looks in a home, utilising augmented reality.

Visit AR Heat Pump Viewer





Natural refrigerant R290 with GWP 3.

The new construction ensures a reduced noise level and increased safety for the use



A class water pump.

Aquarea are built-in with A class energy efficiency water pump. High efficiency circulating the water in the heating installation.



Water flow sensor.

ncluded on H Series onwards



Better efficiency and value for medium temperature applications.

Energy efficiency class up to A++ in a scale from A+++ to D.



DHW.

With Aquarea you can also heat your domestic hot water at a very low cost with the optional hot water cylinder.



Renovation.

Our Aquarea Heat Pumps can be connected to an existing or new boiler for optimum comfort even at very low outdoor temperatures.



Better efficiency and Value for low temperature applications.

Energy efficiency class up to A+++ in a scale from A+++ to D.



Down to -28 °C in heating mode.

The heat pumps work in heating mode with an outdoor temperature is as low as -28 °C.



Internet control. Wi-Fi adapter included.

A next generation system providing userfriendly remote control of air conditioning or heat pump units from everywhere, using a simple AndroidTM or iOS smartphone, tablet or PC via the internet.



Better efficiency and Value for domestic hot water.

Energy efficiency class up to A+ in a scale from A+ to F.



Water filter with magnet.

Easy access and fast clip technology for



BMS connectivity.

The communication port can be integrated into the indoor unit and provides easy connection to, and control of, your Panasonic heat pump to your home or Building Management System.



Inverter Plus.

Panasonic Inverter Plus compressors are designed to achieve outstanding level of performance.



75 °C output water.

Reaches water outlet temperature up to $75~^{\circ}\text{C}.$



5 Years compressor warranty.

We guarantee the outdoor unit compressors in the entire range for five years.

To find out how Panasonic cares for you, log on to: www.aircon.panasonic.eu

Panasonic Marketing Europe GmbH
Panasonic Heating & Ventilation Air-Conditioning Europe
Hagenauer Strasse 43, 65203 Wiesbaden, Germany